
# Grade 1, Day 11 Math

# Task 1:


**Directions**: Watch this video: <a href="https://watchkin.com/1c77dfab1d">https://watchkin.com/1c77dfab1d</a>

#### Task 2:


**Directions**: Fill in the blanks with the correct time to the hour.




\_\_\_\_\_ o'clock




\_\_\_\_\_o'clock




\_\_\_\_\_ o'clock



\_\_\_\_\_o'clock



\_\_\_\_\_ o'clock



\_\_\_\_\_ o'clock

Look at Pauline. This is what Pauline does on Saturday. Fill in the blanks to complete the sentence.



Pauline wakes up at

.



She eats her breakfast at

\_\_\_\_\_



# She does her homework at



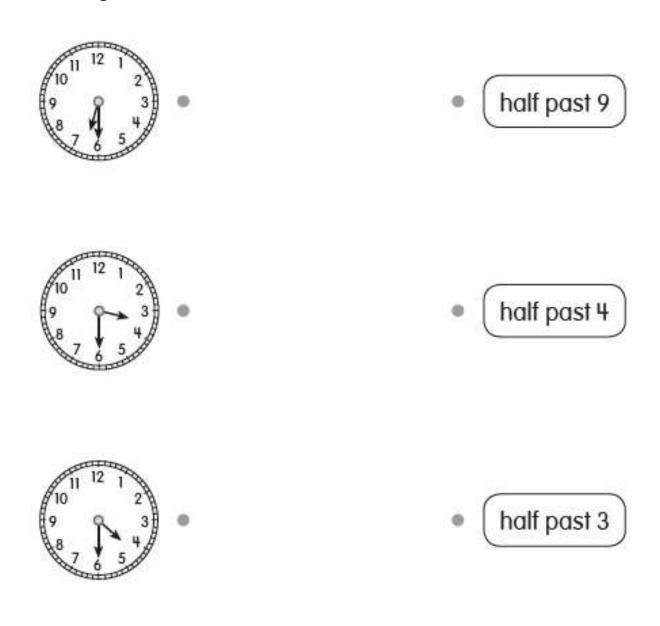


She goes to the playground at

2000

# Task 3:

**Directions**: Telling time to the half-hour. Match the clock by drawing a line to the correct time.





# Task 4:

**Directions**: Telling time to the half-hour. Write the correct time shown on the analog clock.



half past \_\_\_\_\_



half past \_\_\_\_\_



half past \_\_\_\_\_



half past \_\_\_\_\_



half past \_\_\_\_\_



half past \_\_\_\_\_

# Task 5:

**Directions**: Telling time to the hour and half-hour using digital clocks.



\_\_\_\_\_ o'clock



o'clock



\_\_\_\_\_ oʻclock



half past \_\_\_\_\_

10:30

half past \_\_\_\_\_

4:30

half past \_\_\_\_\_

Task 6:

**Directions**: Identify the coins by drawing a line to match the coin to its name.



Quarter



Nickel



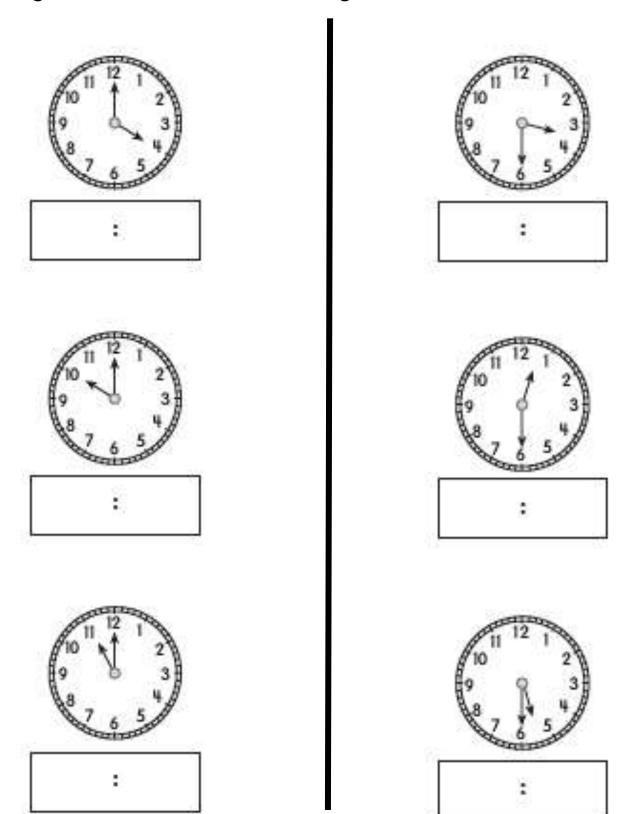
Dime



Penny

Task 7: Extra: Only do this activity if you want more practice.

**Directions**: Telling time to the hour and half-hour. Write the digital time shown on the analog clock.



# Task 8: Extra: Only do this activity if you want more practice.

**Directions**: Count the coins to tell the amount. Write the amount using dollar and cents notation. Bonus: Can you draw the coins for the given amount?



one dime ten cents 10¢



one quarter twenty-five cents 25¢

\$0.38



one nickel five cents 5¢



one dime ten cents 10¢



one quarter twenty-five cents 25¢

